## Co-innovating tomorrow $^{\scriptscriptstyle imes}$





**OpreX**<sup>™</sup>Field Instruments

Vortex Flowmeter digitalYEWFLO series

- Total Insight -

Bulletin 01F06A04-00EN

## **Vortex Flowmeter**

Remote Type

Converter

digitalYEWFLO is Yokogawa's line of vortex flowmeters with excellent reliability and performance. The stability of digitalYEWFLO's field-proven sensors when combined with its unique signal processing technology results in excellent real-world performance. digitalYEWFLO offers a wide product range to meet all customer requirements.

> 12 172 digitalYEWFLO Integral Type

1969

History of Yokogawa

Vortex Flow Meters

1 OpreX Field Instruments

Sales Start

1981

YEWFLO\*C

1992

YEWFLO\*E

2000

digitalYEWFLO

ULTRA YEWFLO

1995

#### YOKOGAWA supports the entire lifecycle of products

From 'Sensing' to 'Sensemaking'

Combining reliable technology with superior field knowledge, Yokogawa has insights into the lifecycle of the device that provides added value to the user.

digitalYEWFLO offers valuable information throughout the devices' lifecycle.

Sensing Selection – Engineering and Procurement – Simple lineup and a wide range of international approvals help the customer select the right product. Easy Installation – Configuration and Commissioning – Various ways of configuring devices contribute to reduced installation and configuration time.

Rich Information – Operation and Observation – Valuable diagnostic information leads to improved process efficiency.

Expert Solution Maintenance and – Service

digitalYEWFLO Series

.....

Rich Information Operation and Observation

digitalYEWFLO Large size 2019

2012

2002

digitalYEWFLO Multi-variable

digitalYEWFLO Reduced Bore

2006

Expert Solution – Maintenance and Service – Providing timely maintenance information contributes to reduced maintenance cost.

## Sensing Selection Engineering and

Procurement



Total Insight



Total Insight

# Sensing Selection

- Engineering and Procurement -

## Lineup for various application









#### Standard Type

Reduced Bore Type

Multi-variable Type

High Process Temperature Cryogenic Version

ARASASASAS A

Karman vortices

#### Measuring principle of Vortex Flowmeter

1000000 When a shedder bar is placed in a flow, Karman vortices are generated by two piezoelectric downstream side of the bar. The Karman vortices are detected by two piezoelectric shedder bar. The vortex frequency is elements installed in the upper part of the shedder bar. The vortex frequency is proportional to the flow velocity in a specific range of Reynolds numbers. Therefore, flow velocity or flow rate can be determined by measuring vortex frequency.

#### Worldwide Approvals

With the rapid globalization of markets, numerous international standards and approvals are becoming necessary; therefore, Yokogawa instruments have acquired various international certifications including explosion proof, electromagnetic compatibility (EMC), and communication protocols.



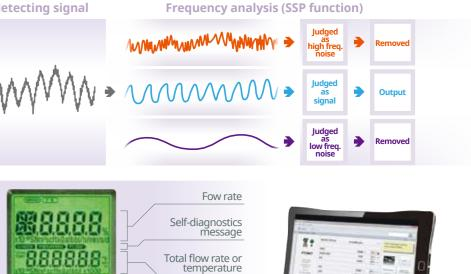
#### **Product Finder**

Yokogawa provides a wide range lineup of field instruments. The product finder on the YOKOGAWA Website helps users to select devices. Based on the measuring parameter, accuracy and explosion proof that the user enters, the product finder quickly selects the most suitable instrument.

## advanced diagnostics

digitalYEWFLO is a maintenance-free flowmeter. It has a circuit for analyzing the frequency of detected signal and allows only vortex frequency to pass through the segmented band-pass-filter, thereby accurately identifying and eliminating noise. The Spectral Signal Processing (SSP) function of digitalYEWFLO only outputs the appropriate vortex frequencies, even under fl uctuating fl ow rate conditions.

Sensor detecting signal



# Easy Installation

- Configuration and Commissioning -

- AR function block of Foundation Fieldbus Communication type confi gured by FSA120 FieldMate FlowNavigator...

- FieldMate FlowNavigator realizes high accurate flow measurement of natural gas, general gas and liquid by using built-in temperature sensor or external temperature sensor and pressure sensor.

3 OpreX Field Instruments



## Signal Processing (SSP: Spectral Signal Processing)

#### digitalYEWFLO's SSP function provides enhanced vibration immunity and







# **Rich Information**

- Operation and Observation -

## Dual output for Analog / Pulse

Flow rate /temperature can be output simultaneously with pulse and displayed on LCD.

#### Alarm output, Status output (Flow switch)

An alarm signal output, in case alarm occurs or Status output in case flow rate falls below set point.

## Alarm/Diagnostics on LCD

Alarm information such as sensor failure, or diagnositics such as temperature sensor error or input circuit error are shown on LCD.



Total flow rate or temperature

# Err-O

Error message



## Data Log Through PRM

at this the little

Through linking with Plant Resource Manager (PRM), data is saved from digitalYEWFLO that is used to analyze plant maintenance activities. PRM centralizes asset management and provides intelligent plant-wide diagnostics.





PRM: (Plant Resource Manager)







5 OpreX Field Instrume



- Maintenance and Service -

## **Device Lifecycle Management**

Mobile application enables easy access to device information necessary for plant maintenance work. You can search for device information and documentation such as General Specifications, User's Manual, Test Certificate by specifying serial number or scanning QR Code on the device. Compatibility check between a failed device and a spare device is also possible. Yokogawa will contribute to improving the efficiency of customer's plant maintenance work by providing instant access to device information.

#### **Mobile application**



## Data Transfer Using FieldMate

Yokogawa's FieldMate - Versatile Device Management Wizard can be used program the same configuration into multiple devices using the data transfer function, that can reduce total device configuration time.



#### Total Insight



## **Standard Type**

#### Suitable for wide flow application.

- Liquid, gas and steam can be measured.
- Easy installation, with flange or wafer process connections.
- Zero adjustment is not necessary.
- Total sales units are over 450,000.

# Product feature




## **Reduced Bore Type**

#### Minimum measurable flow up to five times lower than conventional vortex flowmeter.

• Integrated construction with reducers built into the flowmeter.

• No need for reducers/expanders or short pipes to achieve the required straight pipe length! Improves safety and reduces installation costs!

#### Integrated construction allows for bore size reduction of up to 2 sizes.



No reducer

digitalYEWFLO

ed Bore Type

No expander



## Multi-variable Type

for the best possible measurement.

#### Multi-variable vortex flowmeter (with builtin temperature sensor) can directly output the mass fl ow rate of saturated steam.

Shedder bar with built-in temperature sensor:

- The shedder bar, which is strong enough to be used as a thermo-well, incorporates a RTD sensor (equivalent to Pt1000, Class A) for temperature measurement.
- Mass flow rate is calculated based on measured temperature.
- A combination of the reduced bore and multivariable types is ideal for saturated steam instrumentation when the flow rate fluctuates largely.
- A high level of safety is assured without the expense or installation of a temperature sensor, and additional process connection is not required.



# Yokogawa's proprietary filter (SSP) for digital signal processing analyzes vortex signals and automatically selects the optimum settings

#### **Temperature Ser**

Built-in temperature sensor ho the shedder bar. Based on signals from the tem sensor, which is protected by t bar serving as a protector tube ow rate of saturated steam is o



#### High Process Temperature/ Cryogenic Version

## For high temperature or cryogenic flow measurement.

Measurable temperature range: Maximum +450 °C, Minimum -196 °C

- Same face-to-face dimension as the Standard Type
- Simple construction for easy insulation work

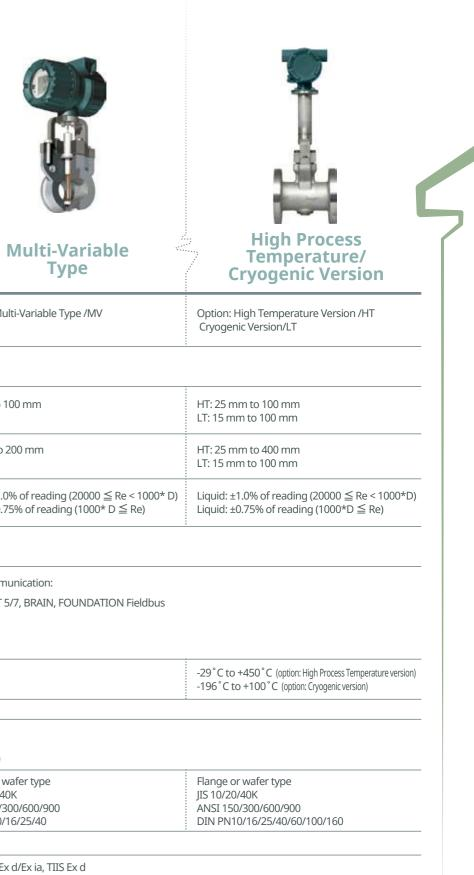
#### Specification Total Insight





**Standard** Туре





**Reduced Bore** Туре

		· · · · · · · · · · · · · · · · · · ·			
Model		digitalYEWFLO Series Vortex Flowmeter (Integral type, Remote type detector, Remote type converter)	Option: Reduced Bore Type /R1, /R2	Option: Multi-Variable Type /MV	
Fluid to be m	neasured	Liquid, Gas, Steam (Avoid multiphase flow and sticky fluids)		•	
Nominal size	Wafer	15 mm to 100 mm	N/A	25 mm to 100 mm	
	Flange	15 mm to 400 mm	R1: 25 mm to 200 mm R2: 40 mm to 200 mm	25 mm to 200 mm	
Accuracy	Liquid	Liquid: $\pm 1.0\%$ of reading (20000 $\leq$ Re < 1000*D) Liquid: $\pm 0.75\%$ of reading (1000*D $\leq$ Re)	Liquid: $\pm 1.0\%$ of reading (20000 $\leq$ Re)	Liquid: ±1.0% of reading (20000 Liquid: ±0.75% of reading (1000	
	Gas Steam	Gas, Steam: ±1.0% of reading (Flow velocity less than 35 m/s) Gas, Steam: ±1.5% of reading (Flow velocity 35 m/s to 80 m/s)			
		Output:	Indication:	Communication:	
Output signal		Analog Output: 4-20 mA DC, 2-wire system Transistor Contact Output: Open collector, 3-wire system Pulse, Alarm, Status output are selectable Contact rating: 30 V DC, 120 mA DC Low level: 0 to 2 V DC	Upper: FLOWRATE(%), FLOWRATE, *TEMPERATURE(%) Lower: BLANK, TOTAL, *TEMPERATURE *Available for Multi-variable Type only	HART 5/7, BRAIN, FOUNDA	
Process temp range	perature	-29°C to +250°C			
Process pressure limit		-0.1 MPa to flange rating.			
Ambient temperature		-29°C to +80°C (Integral type with indicator) -29°C to +85°C(Integral type without indicator)		-29°C to +85°C (Remote type detector) -30°C to +85°C(Remote type converter with indicator) -40°C to +85°C(Remote type converter without indicator)	
Mounting		Flange or wafer type JIS 10/20/40K ANSI 150/300/600/900 (1500: Special) DIN PN10/16/25/40/60/100/160	Flange type only JIS 10/20K ANSI 150/300	Flange or wafer type JIS 10/20/40K ANSI 150/300/600/900 DIN PN10/16/25/40	
Electrical con	nnection	ANSI 1/2NPT Female, ISO M20x1.5 Female, JIS G1/2 Female			
Explosion protected type		FM Ex d/Ex ia、ATEX Ex d/Ex ia、Ex ic、CSA Ex d/Ex ia、	IECEx Ex d/Ex ia, KOSHA Ex d/Ex ia, EAC Ex d	IECEx Ex d/Ex ia, KOSHA Ex d/Ex ia, EAC Ex d/Ex ia, NEPSI Ex d/Ex ia, TIIS Ex d	
Material		Body:	Shedder bar:	Gasket:	
		Stainless steel. Nickel Alloy and Carbon steel by request	Duplex stainless steel, stainless steel, Nickel Alloy (option)	Stainless steel with polytetra (Teflon) coating	

D : Inner diameter of digitalYEWFLO (mm) Re : Reynolds number

trafluoroethylene

Converter housing, case and cover: Aluminum alloy, stainless steel (option)



**OpreX**<sup>TM</sup> Yokogawa achieves operational excellence by providing products, services, and solutions based on the OpreX comprehensive brand that cover everything from business management to operations.

#### Yokogawa Electric Corporation

World Headquarters 9-32, Nakacho 2-chome, Musashino-shi, Tokyo 180-8750, Japan http://www.yokogawa.com/

Yokogawa Corporation of America 12530 West Airport Blvd, Sugar Land, Texas 77478, USA http://www.yokogawa.com/us/

Yokogawa América do Sul Ltda. Alameda Xingu, 850 - Alphaville Industrial, Barueri - São Paulo/SP, 06455-030, Brazil http://www.yokogawa.com.br

Yokogawa Europe B. V. Euroweg 2, 3825 HD Amersfoort, The Netherlands http://www.yokogawa.com/eu/

Yokogawa Electric CIS Ltd. 1, Samarskaya street, business center Novion, Moscow, 129110, Russia http://www.yokogawa.ru

Yokogawa Middle East & Africa B. S. C. (c) Building 577, Road 2516, Busaiteen 225, Muharraq, Bahrain http://www.yokogawa.com/bh/

Yokogawa India Ltd. Plot No.96, Electronic City Complex, Hosur Road, Bangalore - 560 100, India https://www.yokogawa.com/in/

Yokogawa China Co., Ltd. Room 1801, Tower B, Hongqiao Nanfeng City, No.100 Zunyi Road, Changning District, Shanghai, 200051, China http://www.yokogawa.com/cn/

Yokogawa Engineering Asia Pte. Ltd. 5 Bedok South Road, Singapore 469270, Singapore http://www.yokogawa.com/sg/

Yokogawa Electric Korea Co., Ltd. (Yokogawa B/D, Yangpyeong-dong 4-Ga), 21, Seonyu-ro 45-gil, Yeongdeungpo-gu, Seoul, 07209, Korea http://www.yokogawa.com/kr/

Yokogawa Solution Service Corporation 9-32, Nakacho 2-chome, Musashino-shi, Tokyo 180-8750, Japan http://www.yokogawa.com/yjp/

Printed in Japan, 103(KP) [Ed:02/d]

#### Trademarks

All brand or product names of Yokogawa Electric Corporation in this bulletin are trademarks or registered trademarks of Yokogawa Electric Corporation. All other company brand or product names in this bulletin are trademarks or registered trademarks of their respective holders.

Subject to change without notice. All Rights Reserved. Copyright © 2021, Yokogawa Electric Corporation

